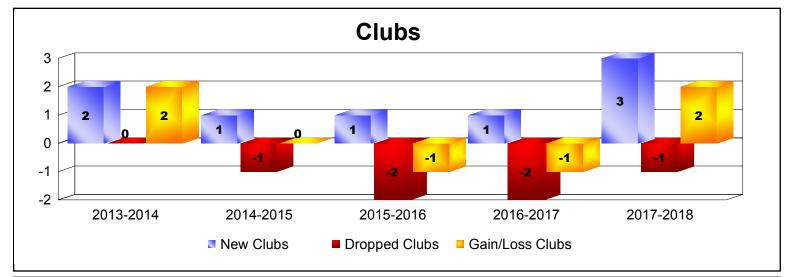
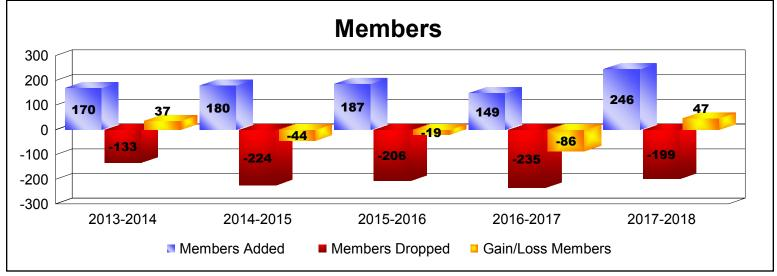
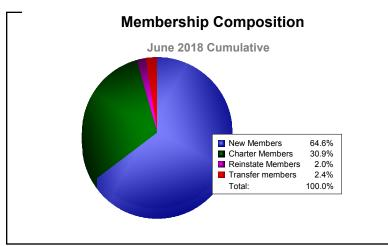
District LC 2

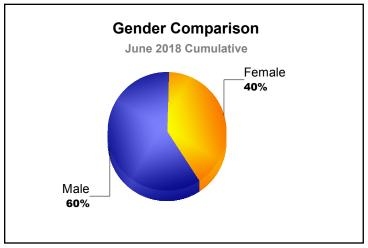
As of June 2018 Cumulative

Year	New Clubs	Dropped Clubs	Gain/ Loss Clubs	New Members	Charter Members	Reinstate Members	Transfer Members	Total Member Added	Total Members Dropped	Gain/ Loss Members
2013-2014	2	0	2	127	41	2	0	170	-133	37
2014-2015	1	-1	0	134	23	7	16	180	-224	-44
2015-2016	1	-2	-1	144	25	8	10	187	-206	-19
2016-2017	1	-2	-1	114	23	5	7	149	-235	-86
2017-2018	3	-1	2	159	76	5	6	246	-199	47
Average	2	-1	0	136	38	5	8	186	-199	-13









MBR0065 Page 1 of 1 8/27/2018 9:21:53AM